S.B.JAIN INSTITUTE OF TECHNOLOGY, MANAGEMENT & RESEARCH, NAGPUR DEPARTMENT OF INFORMATION TECHNOLOGY



To create proficient and creative professionals with high moral values in the field of Information Technology as per industry needs.

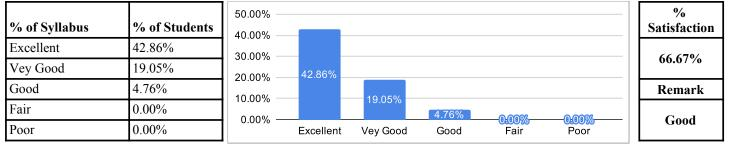
Session:2020-21(ODD)

Student Satisfaction Survey Part B (Facility) Feedback Analysis

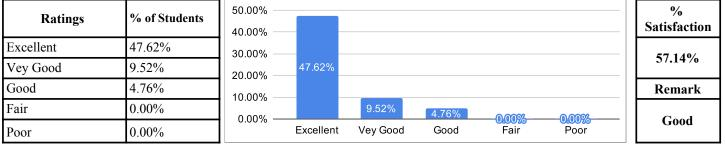
Semester: 7th Semester

Number of Students participated: 27

1. Adequacy of Laboratory facilities during online teaching learning



2. Availability of learning resources (PPTs, pdfs, notes, contents etc.)



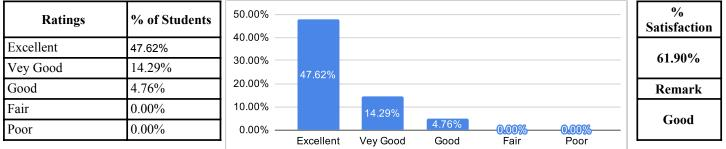
3. Mechanism and approach to provide exposure to external world through Guest Lectures, Expert Talks etc.

Ratings	% of Students	50.00%						% Satisfaction
Excellent	42.86%	30.00% —	_					47.62%
Vey Good	4.76%	20.00% —	42.86%					47.0270
Good	9.52%	10.00% —						Remark
Fair	0.00%	0.00% —		4.76%	9.52%			E
Poor	0.00%	0.00 %	Excellent	Vey Good	Good	Fair	Poor	Fair

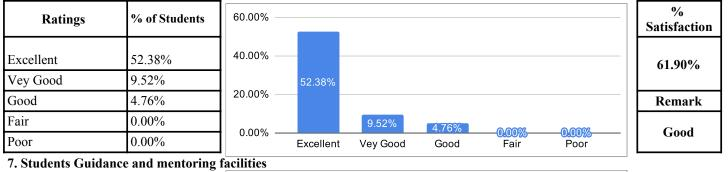
4. IT connectivity with Faculties during online classes.

Ratings	% of Students	50.00% — 40.00% —						% Satisfaction
Excellent	47.62%							57 1 40/
Vey Good	9.52%	30.00% —	47.62%					57.14%
Good	9.52%	20.00% —						Remark
Fair	0.00%	10.00% —	-	9.52%	9.52%			
Poor	0.00%	0.00% —	Excellent	Vev Good	Good	 Poor	•	Good
5 Osuanall annua a ak	and commitment of	4		,				

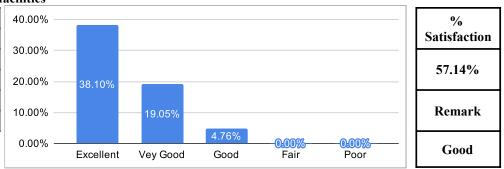
5. Overall approach and commitment of the pepartment towards providing quanty recunical and professional Education.



6. Mechanism and approach to deal with students/parents grievances

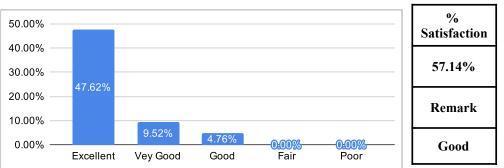


Ratings	% of Students
Excellent	38.10%
Vey Good	19.05%
Good	4.76%
Fair	0.00%
Poor	0.00%



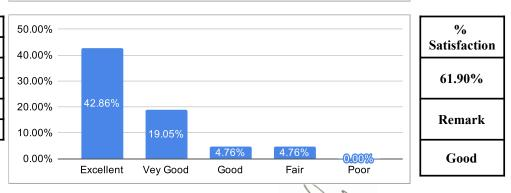
8. Use of modern tools and methods

Ratings	% of Students
Excellent	47.62%
Vey Good	9.52%
Good	4.76%
Fair	0.00%
Poor	0.00%



9. Library Facility

Ratings	% of Students
Excellent	42.86%
Vey Good	19.05%
Good	4.76%
Fair	4.76%
Poor	0.00%





Feedback Incharge

Head of Department